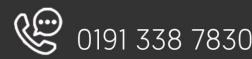


Welcome to GCSEPod







The Power of Pod

We have invested in an award-winning digital content and learning provider, called GCSEPod.

Pod Credentials:

- Supporting students at KS4 for over 10 years
- Used in over 1,600+ schools worldwide
- Recommended by the Association of School and College Leaders
- Winner of multiple educational technology awards:















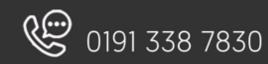










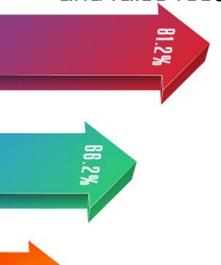





GCSEPod helps your child to:



Accelerate progress and raise results.



Consolidate subject knowledge and improve recall.

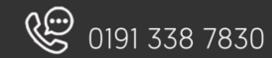


Improve engagement and encourage independent learning.









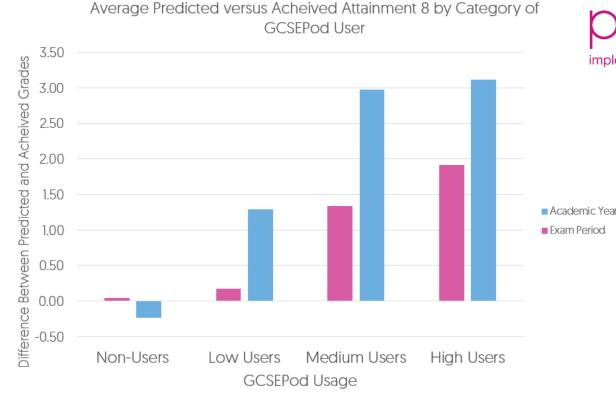
When used effectively, GCSEPod can have a BIG impact on final grades



Data from over 2,200 students shows that higher GCSEPod users are more likely to exceed their predicted grades by a larger margin than those who don't use GCSEPod.

High academic year usage yielded a greater impact than high usage in just the exam period.

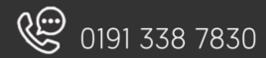
On average, highest users received 3 grades higher across their subjects than predicted.



High Users = average 122 Pods watched in academic year Medium = average 34 Pods watched in academic year Low = average 6 Pods watched in academic year Non Users = 0 Pods watched in academic year





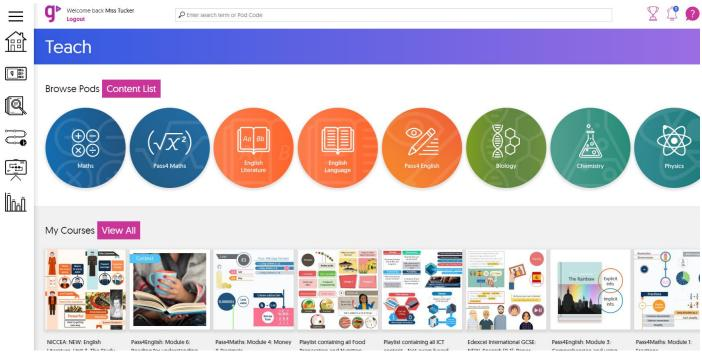


What's included?



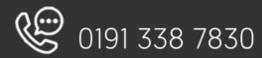
Independent learning and revision materials:

- 27+ GCSE/iGCSE subjects.
- Exam board specific playlists.
- Available on computer, phone or tablet.
- Apps available for Android and Apple.









What's included?



Independent learning and revision materials:

- Each topic contains a playlist of 3-5 minute videos called "Pods."
- Pods contain all key words, facts, quotes and labelled diagrams for full understanding.
- Can be watched online or downloaded for offline viewing (like Netflix).
- Students can organise Pods into playlists and favourite Pods to return to (like YouTube or Spotify).







Let's watch an example Pod






https://www.gcsepod.com/our-pods/








What's included?

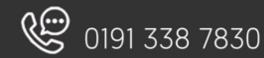
Exam specific revision:

- Each upcoming exam has a corresponding playlist.
- Exam playlists contain all the Pods relevant to that specific paper.
- An exam timetable includes the exam dates.









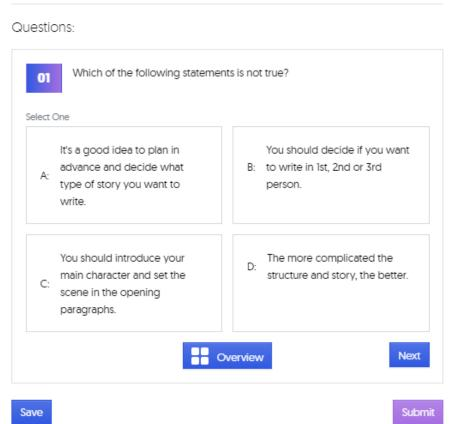
What's included?

Narrative Writing: The Basics

Assessment and homework:

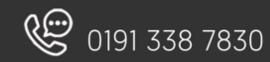
- Assessment and homework can be set on GCSEPod.
- Assignments can be completed on any device and students receive instant results (unless free text questions are included).
- If students do not achieve 100% in an assignment, a BOOST PLAYLIST will be automatically generated containing videos to help fill the identified knowledge gaps.













implement, inspire, impact

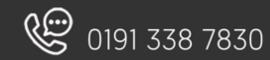
ENG-152-003



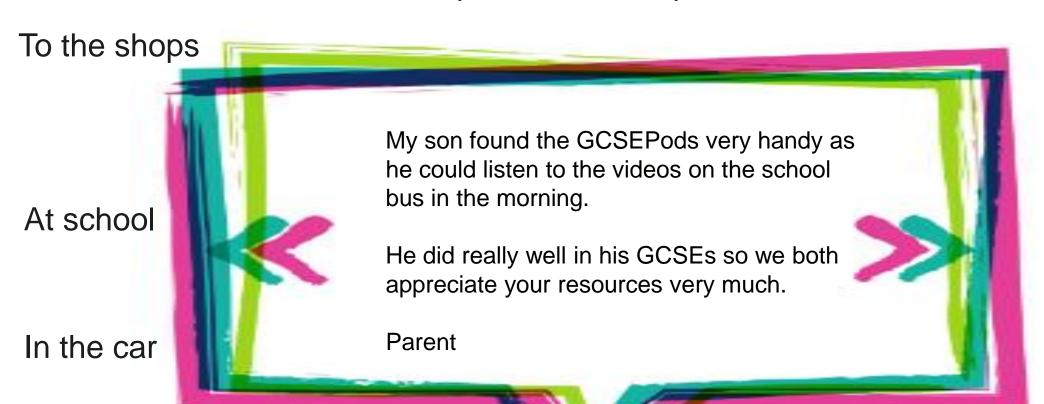
How to ensure your child benefits from GCSEPod...







Anywhere, Anytime





On holiday

At home

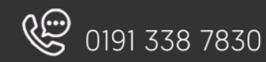
On the paper round

Travelling to and from school

At the gym





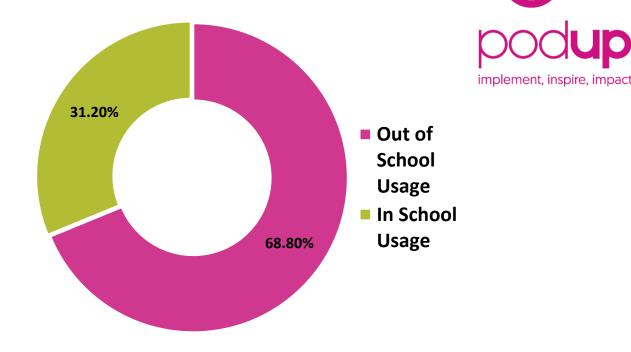


Maximise learning time at home

 If your child is stuck on homework, search for the relevant GCSEPod video using the search and watch the Pod together:



- Encourage your child to watch a Pod video rather than Googling the answer to a question.
- Listen to Pods together and test each other on what you have learned.
- Use the Pods to brush up on your own knowledge before helping with homework.

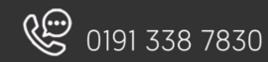


Over 31 million Pods have been watched on GCSEPod.

68% have been watched out of school hours.







Tips for using GCSEPod with your child

podup implement, inspire, impact

- Watch online or offline! Download Pods to a mobile device before travelling. This way you can make normally wasted time into productive learning time.
- 2. Create Playlists! Use the My Playlist area to create bespoke playlists on topics that they may find challenging. This gives fast access to Pods that will help to fill in knowledge gaps.
- Use memory cards! Watch the Pods and then together write key facts, dates, diagrams and quotes. Then test their knowledge to see how much they remember.


Top Tip* Turn it into a competition and reward your child for correctly answered questions.













If you were to purchase GCSEPod privately, it would cost £200 per year.

Ensure your child makes the most of their free access through the school.









The advantages of using GCSEPod...







How GCSEPod can help your child

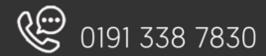
- 1. Make learning and revision much more manageable.
- 2. Enhance subject knowledge recall.
- It allows you to get involved with your child's progress.
- 4. Improve your child's confidence and motivation.
- 5. Pre-made exam playlists help to organise revision.
- 6. Takes the stress out of learning.

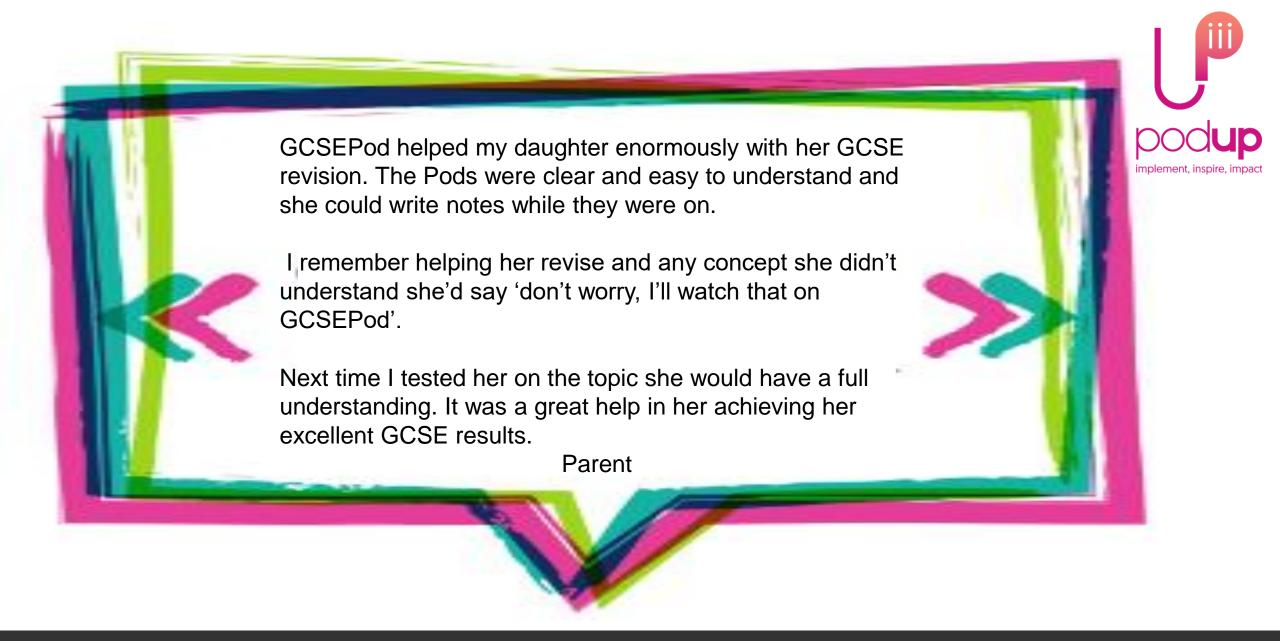










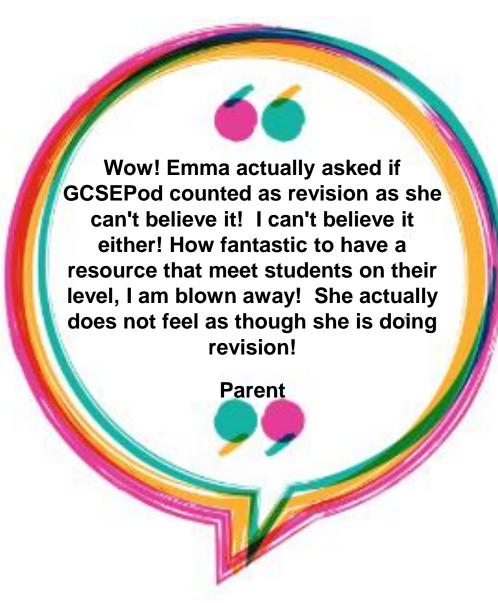






















Retrieval Practice


Practice bringing information from memory for better results.



"Retrieval Practice" is a learning strategy where we focus on getting information <u>OUT</u>. Through the act of retrieval, or calling information to mind, our memory for that information is strengthened and forgetting is less likely to occur.









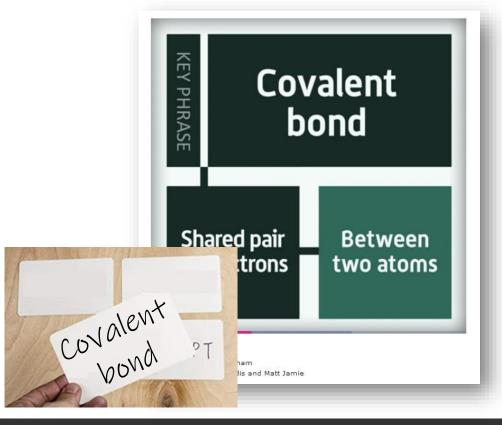
Retrieval Practice

POOUP
implement, inspire, impact

Practice bringing information from memory for better results.

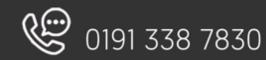
At-home activities using Retrieval Practice

- Watch a Pod with your child.
- Ask your child to write key words on a flash card.
- Watch the Pod again your child should summarise their knowledge of each key word on the back of each flash card.
- Allow your child time to flesh out their cards with as much information as they can remember.
- Test your child by asking them to define the flash card words without looking.









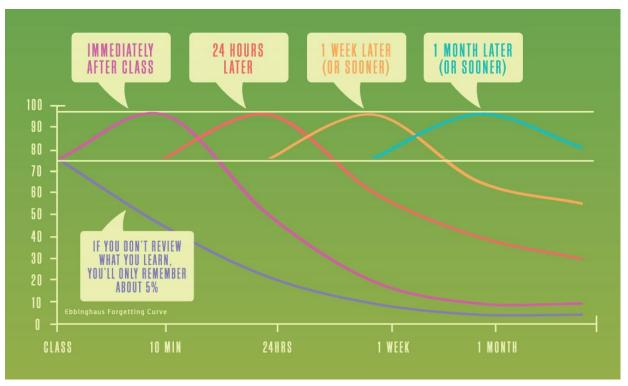


Spaced Practice

Practice bringing information from memory for better results.




It has been proven that by reviewing at regular intervals, you can reduce how much you forget to just 10%.











Spaced Practice

Revise, rest, repeat.....space out revision for better results

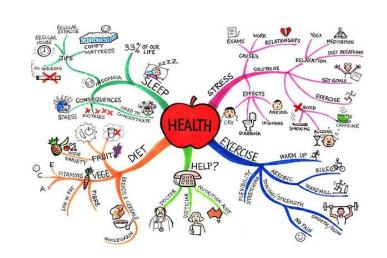


Reviewing 4 times within a month can help you remember nearly 100%

Immediately After Class

Mind Mapping

Encourage your child to watch a Pod and write down all the key words. Then, from memory, ask them to fill in as much information as they remember on a mind map.




4 Hours Later

Review Maps

Cover your child's mind map and see how much they remember. Highlight the information they couldn't remember and recommend revising the topic again.









Spaced Practice

Revise, rest, repeat.....space out revision for better results




Reviewing 4 times within a month can help you remember nearly 100%

1 Week Later

Memory Cards

Encourage your child to create their own questions with the answers on the reverse. Then, test their knowledge.



1 Month Later

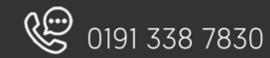
Past Papers

Encourage your child to watch GCSEPod's Pods again and then practice past papers.












Dual Coding

The Science behind why students get better results with the help of GCSEPod.

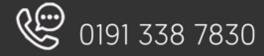




Combine both words and visuals for quicker and stronger recall









Dual Coding


The Science behind why students get better results with the help of GCSEPod.

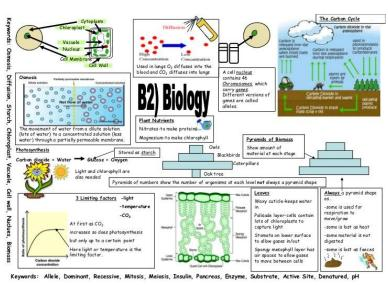


Just reading text alone improves our memory by 10% in 3 days but looking at the picture we are likely to

remember 65%.





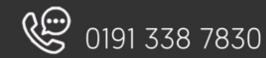


Watch a Pod together, then using the images from the Pod, suggest your child draws a poster combining the images with keywords and definitions.

Copying the labelled diagrams in the Pods helps the knowledge to stick!









Interleaving

Interleave revision to remember more

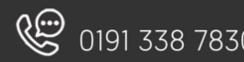




Interleaved practice is a learning technique that involves switching between topics and ideas and has been shown to improve long-term learning relative to blocked study of the same idea or topic.









Interleaving

Interleave revision to remember more



- Ask your child to create a learning/revision timetable using the interleaved practice example below. They should
 choose topics that are similar and related either from the same subject or a different one.
- The Pods on GCSEPod are set out in a very clear and organised way. This makes it easier for your child to plan out their revision so that similar and related ideas and concepts, such as in Maths and Science, are studied together and in different orders, rather than separately and/or always in the same order.

Less Effective Blocked Practice

Monday	Tuesday	Wednesday	Thursday	Friday
Topic 1	Topic 2	Topic 3	Topic 4	Topic 5
Topic 1	Topic 2	Topic 3	Topic 4	Topic 5
Topic 1	Topic 2	Topic 3	Topic 4	Topic 5


Highly Effective Interleaved Practice

Monday	Tuesday	Wednesday	Thursday	Friday
Topic 1	Topic 4	Topic 2	Topic 5	Topic 3
Topic 2	Topic 5	Topic 3	Topic 1	Topic 4
Topic 3	Topic 1	Topic 4	Topic 2	Topic 5

Your child can watch the Pods on each topic and then complete active tasks from the previous slides.



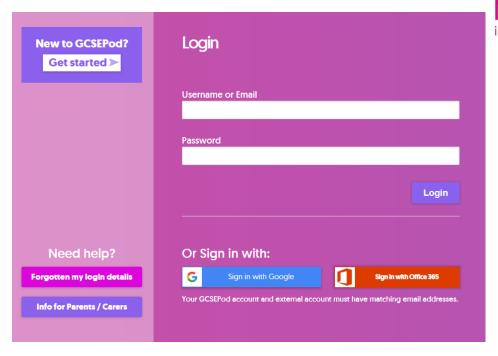




How Your Child Will Access GCSEPod

- Go to: https://members.gcsepod.com
- Click New to GCSEPod? Get Started!
- 3 Enter your details

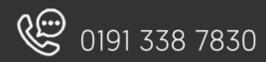
Create your username and password



If they've already activated their account, they can simply enter their username and password.







SUPPORTING YOUR CHILD THROUGH THEIR GCSES

Homework can often feel like a chore, and there are a million

things your child would rather be doing! However, in years 10 and 11 your child should aim to do from 90 to 150 minutes

of homework per day. Though this work is done independently, your interest and input is still important and

independency, on inverses and input a Sain important and helps your child to do well. Ask your child if there's anything you can do to help with homework. If your child has several assignments due in on the same day, suggest they space the work out rather than leave it all until the night before.

Set up the perfect study space

No homework right before bed

Choose the best time to work Start with the most difficult

GCSE examinations can be a worrying prospect for your child and they will be under a great deal of pressure with deadlines and examination preparation. Here's how you can help.

POSITIVE START TO THE DAY

The beginning of the school day can be a rush for everyone. Here are some tips for a routine in the morning and evening to help the day start smoothly and with minimum stress.

Encourage your child to pack their school bag and lay out their uniform before going to bed each evening.

Try to make sure your child eats breakfast. This provides

ENSURE YOU ARE KEPT INFORMED

Signing up to the schools Facebook, Twitter, text and email communications can ensure you have a better understanding of what's actually going on in school and what teachers are communicating to both students and parents.

PROVIDING ALL-ROUND SUPPORT

The best way to support your child during this stressful time is to make home life as calm and pleasant as possible. Try not to nag or make too many demands. Arguments are counter productive and will only add unnecessary stress. Make sure there are plenty of healthy snacks in the fridge and try to provide good, nutritious food at regular intervals. Encourage your child to join family meals, even if it's a busy revision day it's important to have a change of scene and get away from the books and computer for a while. Also encourage your child to take regular exercise to help clear the mind.

(P podup



6.6

The secret to doing well in exams lies in planning. You can help your child to create a clear revision plan and method of studying that will make them feel in control of their work

- Whick out a revision timetable for each subject Break revision time into small chunks - hour-long sessions with
- short breaks at the end of each session often work well Condense notes onto postcards to act as revision prompt
- Buy new stationery, highlighters and pens to make



gcsepod education on demand



















WAIUH IU PUUS PEK WEEK
During exam time aim to watch 3 Pods per day

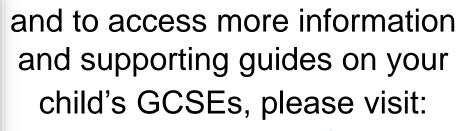












To find out more about GCSEPod

www.gcsepod.com/parents















implement, inspire, impact







